Respiratory Illness Update for Grand Forks County

Week ending: 04/05/25



Grand Forks Public Health

Data Sources

Case Data



Case counts are sourced from mandatory reportable condition data reported to NDHHS from healthcare providers and medical laboratories throughout the state. These counts only include laboratory confirmed cases and does not typically include clinically diagnosed cases without lab testing.

Sentinel Laboratory Data

• NDHHS receives aggregated influenza, RSV, and COVID-19 testing data from participating sentinel laboratories across the state. For this report, NDHHS provides GFPH this data for Grand Forks County. The total number of positive tests and the total number of tests conducted in each week are reported and used to create a county-wide percent positivity. This reporting is voluntary, and reporting may vary by week and by facility. Updated data may not be provided if primary healthcare providers for Grand Forks County have not reported laboratory data for the given week due to no data or low numbers of testing data impacting data accuracy.

Hospitalization Data

Hospitalization data source has changed to data collected by the Centers for Medicare and Medicaid Services (CMS) which requires acute care and critical access hospitals to report information regarding COVID-19, influenza, RSV, bed capacity, and occupancy to CDC's NHSN. This data source provides more reliable information and thus all previous hospitalization data has been replaced with this more accurate data. For more information on NHSN's collection of these data please visit: Hospital Respiratory Data | NHSN | CDC

Outpatient ILINet Data

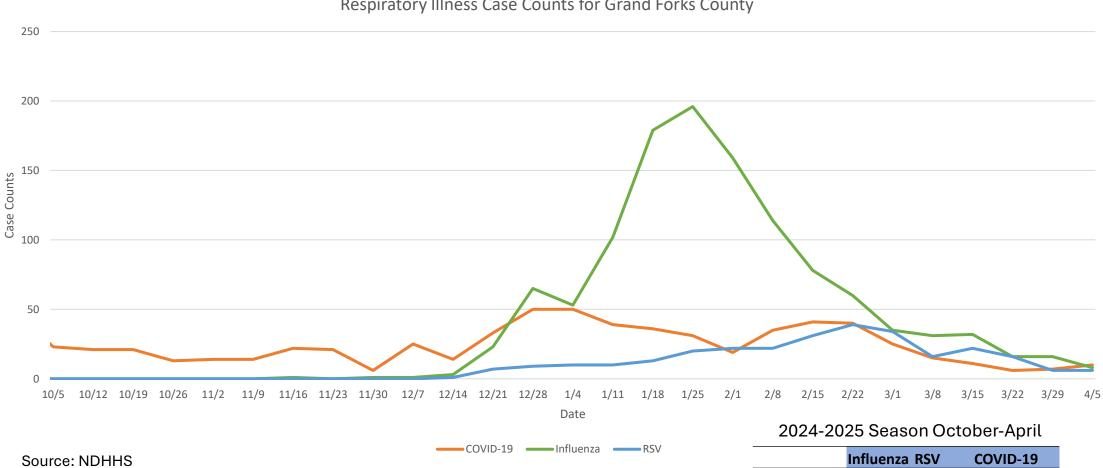
 Information on outpatient visits to healthcare providers for respiratory illness referred to as influenza-like illness (ILI) is collected through the U.S. Outpatient Influenza-like Illness Surveillance Network (ILINet). ILI is defined as a fever (temperature of 100°F or greater) and a cough and/or a sore throat. Since ILINet monitors visits for ILI and not laboratory-confirmed respiratory viruses, it will capture visits due to any respiratory pathogen that presents with the symptoms of fever plus cough or sore throat. ILI is reported as a percent and represents the Number of Patients with ILI/Total Number of Patients. These data should be evaluated in context of other surveillance data.

٠

Immunization Coverage Estimates
Estimates utilize the North Dakota Immunization Information System (NDIIS) to calculate the number of individuals considered up-to-date. These estimates are pulled from the NDHHS Respiratory Immunization Dashboard, https://www.hhs.nd.gov/health/coronavirus/covid-19-vaccine-dashboard

2024-2025 Respiratory Pathogen Case Counts





7 Day Sum

Season Totals

8

1173

6

284

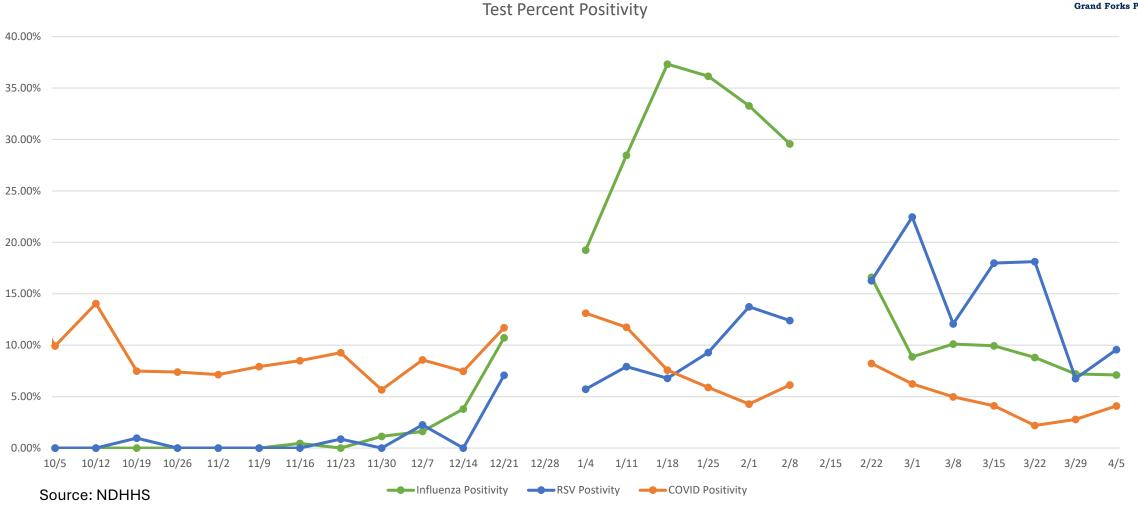
10

642

Respiratory Illness Case Counts for Grand Forks County

Sentinel Laboratory Testing Data

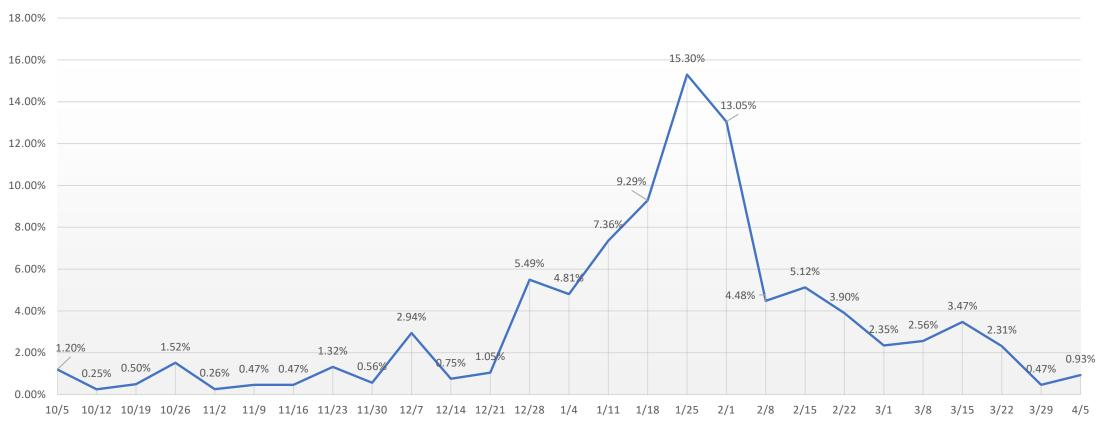




Gaps represent dates with no data reported or insufficient reporting facilities to generate a metric.

Outpatient Influenza-like Illnesses





Grand Forks County Percent of Outpatients with Respiratory Illness by Week

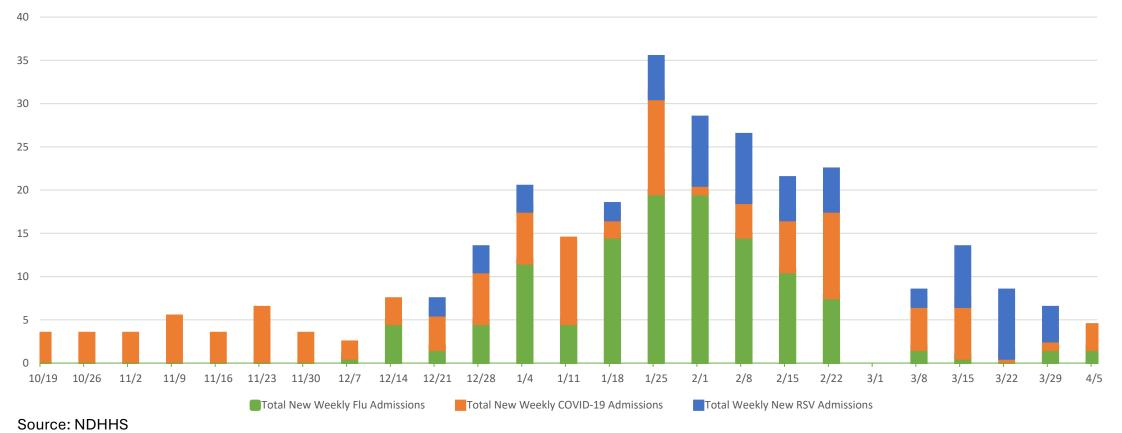
Source: NDHHS



Hospitalization Data

2024-2025 Season October-April			
Grand Forks County	Influenza	RSV	COVID-19
New Hospitalizations	2	0	2
Season Total	126	49	103

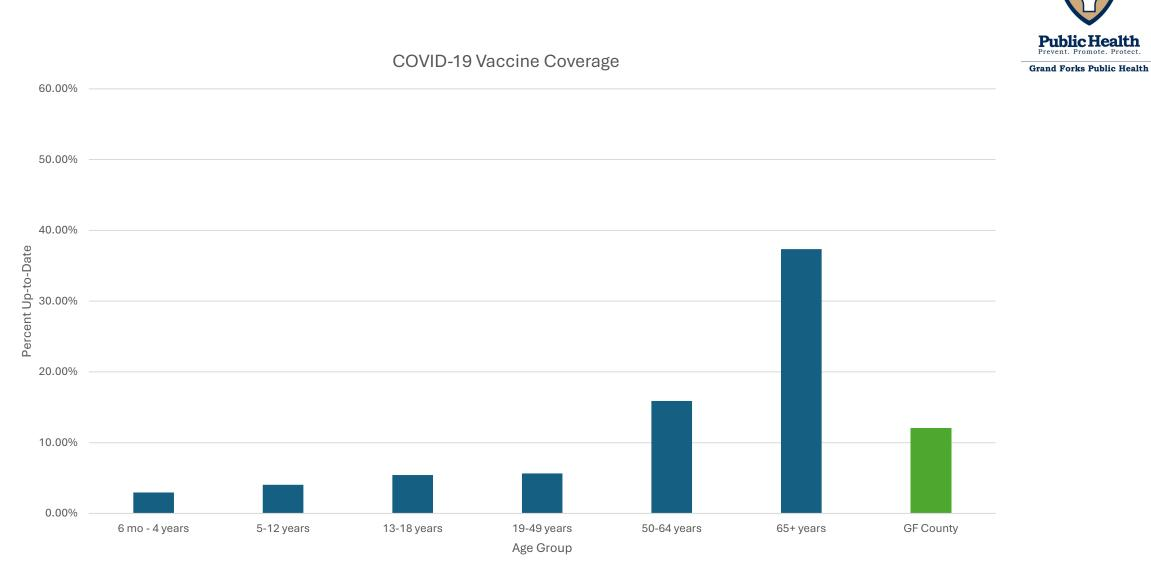
Weekly Grand Forks County Hospitalizations Related to Respiratory Illnesses



Grand Forks County Influenza and COVID-19 Vaccine Coverage Estimates

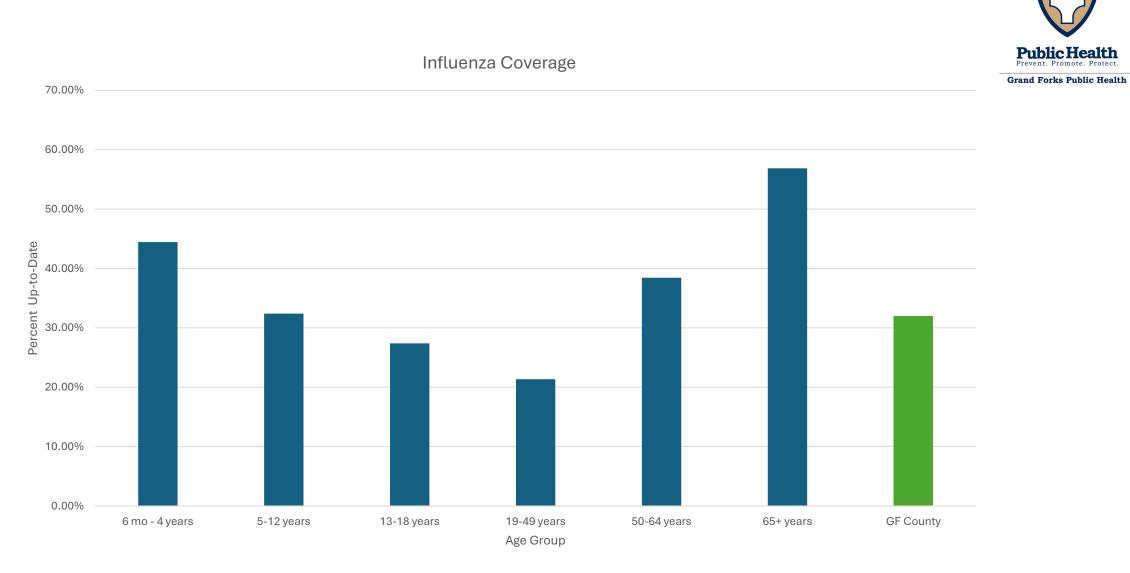
2024-25 respiratory illness season





Source: NDHHS

Grand Forks County COVID-19 immunization coverage rate goal is 60%.



Source: NDHHS

Grand Forks County influenza immunization coverage goal is 70% (Health People 2030).





Grand Forks Public Health

Shawn McBride

Public Health Epidemiologist Grand Forks Public Health Department smcbride@grandforksgov.com 701-787-8100